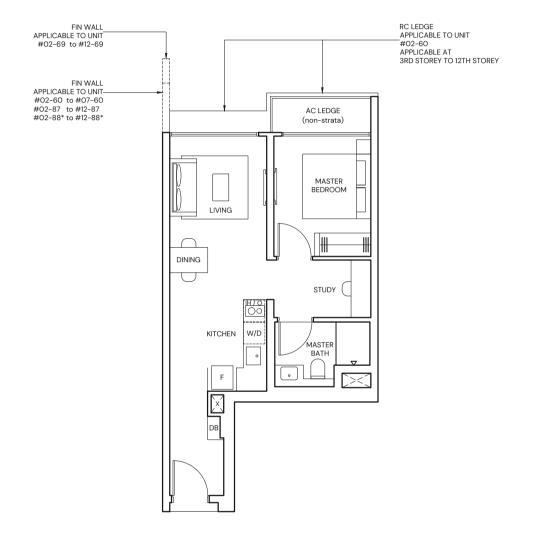
### 1-BEDROOM + STUDY

#### TYPE AS1 47sqm / 506 sqft

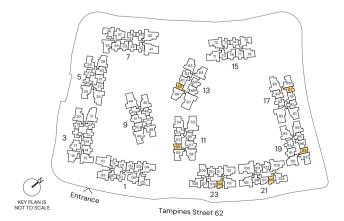
BLK 11 #02-60 to #07-60	BLK 19 #02-88* to #12-88*
BLK 13 #02-69 to #12-69	BLK 21 #02-105 to #12-105
BLK 17 #02-87 to #12-87	BLK 23 #02-114 to #12-114



#### \* Mirrored Unit

0	1	2	3	4	5M

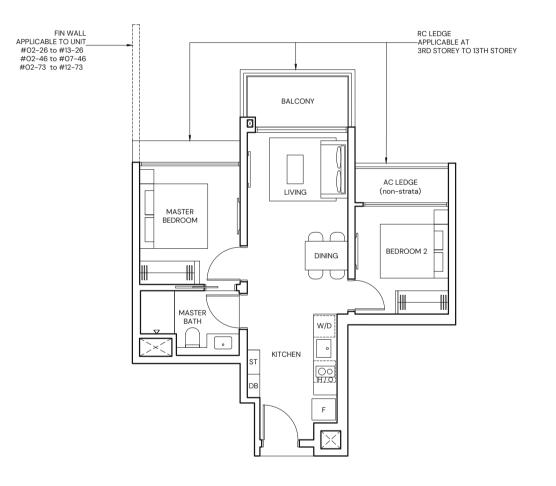
Area includes Private Enclosed Space (PES) or Balcony, where applicable. All AC ledges and RC ledges (non-load bearing) are excluded from strata area. The plans are subjected to change as may be required by relevant authorities. All areas and measurements stated herein as approximate and subject to final survey.



## 2-BFDROOM

### TYPE B3 55 sqm / 592 sqft

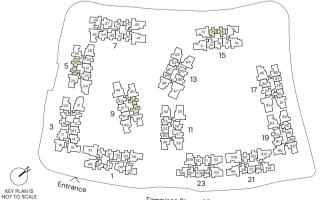
BLK 5 #02-26 to #13-26 BLK 9 #02-47\* to #07-47\* BLK 5 #02-27\* to #13-27\* BLK 15 #02-73 to #12-73 BLK 9 #02-46 to #07-46 BLK 15 #02-74\* to #12-74\*



#### \* Mirrored Unit

0	1	2	3	4	5M

Area includes Private Enclosed Space (PES) or Balcony, where applicable. All AC ledges and RC ledges (non-load bearing) are excluded from strata area. The plans are subjected to change as may be required by relevant authorities. All areas and measurements stated herein as approximate and subject to final survey.

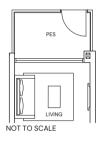


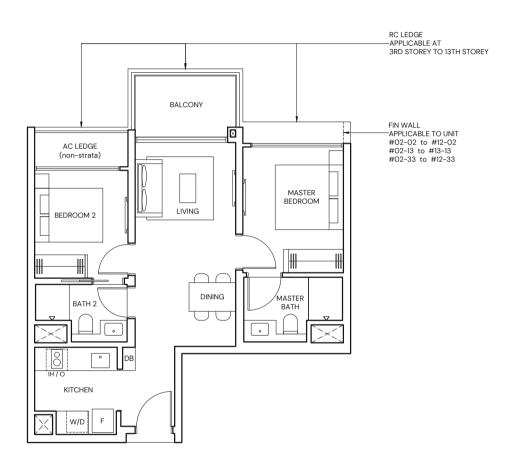
### **TYPE BP2** 63 sqm / 678 sqft

BLK 1 #03-01\* to #12-01\* BLK 1 #03-02 to #12-02 BLK 3 #03-12\* to #13-12\* BLK 3 #03-13 to #13-13 BLK 7 #03-32\* to #12-32\* BLK 7 #03-33 to #12-33

#### TYPE BP2(p) 63 sqm / 678 sqft

BLK 1 #02-01*	BLK 3 #02-13
BLK 1 #02-02	BLK 7 #02-32*
BLK 3 #02-12*	BLK 7 #02-33

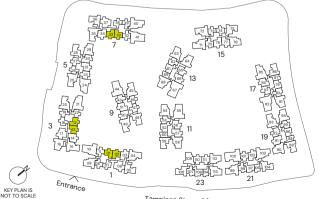




#### \* Mirrored Unit

0	1	2	3	4	5M

Area includes Private Enclosed Space (PES) or Balcony, where applicable. All AC ledges and RC ledges (non-load bearing) are excluded from strata area. The plans are subjected to change as may be required by relevant authorities. All areas and measurements stated herein as approximate and subject to final survey.



# 2-BEDROOM PREMIUM + STUDY

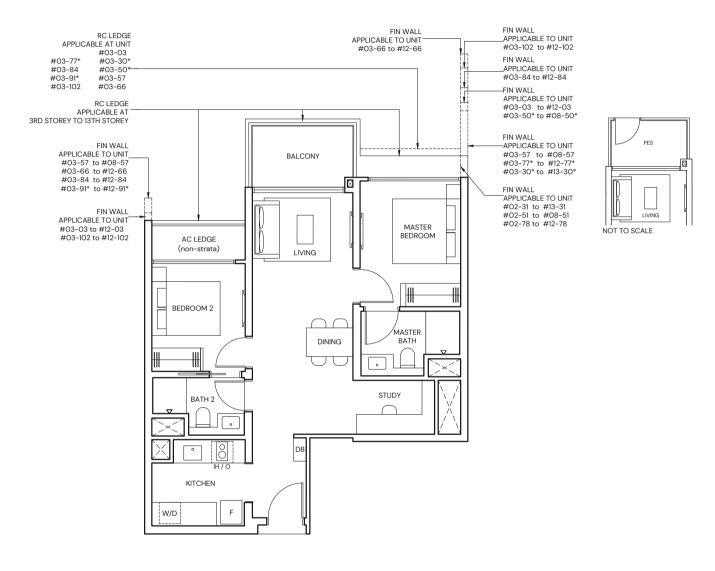
### TYPF BPS1

#### 71 sqm / 764 sqft

BLK 1 #03-03 to #12-03 BLK 5 #03-30\* to #13-30\* BLK 5 #03-31 to #13-31 BLK 9 #03-50\* to #08-50\* BLK 9 #03-51 to #08-51 BLK 11 #03-57 to #08-57 BLK 13 #03-66 to #12-66 BLK 15 #03-77\* to #12-77\* BLK 15 #03-78 to #12-78 BLK 17 #03-84 to #12-84 BLK 19 #03-91\* to #12-91\* BLK 21 #03-102 to #12-102

### TYPE BPS1(p) 71 sqm / 764 sqft

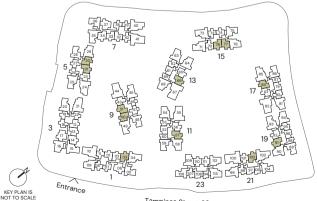
BLK 5 #02-31 BLK 9 #02-51 BLK 15 #02-78



#### \* Mirrored Unit

0	1	2	3	4	5M

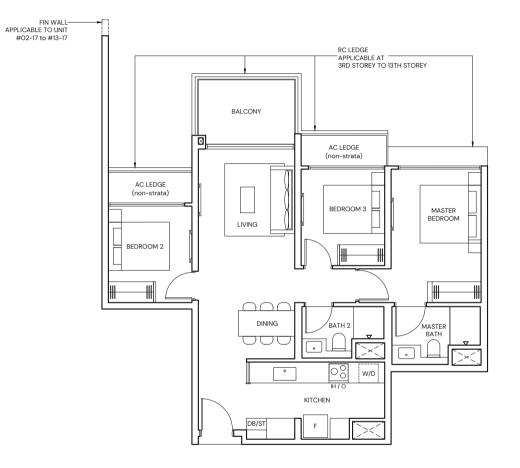
Area includes Private Enclosed Space (PES) or Balcony, where applicable. All AC ledges and RC ledges (non-load bearing) are excluded from strata area. The plans are subjected to change as may be required by relevant authorities. All areas and measurements stated herein as approximate and subject to final survey.



### **3-BEDROOM**

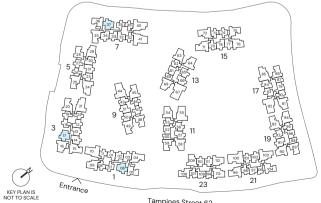
### TYPF C1 86 sqm / 926 sqft

BLK 1 #02-06 to #12-06 BLK 3 #02-17 to #13-17 BLK 7 #02-37 to #12-37





Area includes Private Enclosed Space (PES) or Balcony, where applicable. All AC ledges and RC ledges (non-load bearing) are excluded from strata area. The plans are subjected to change as may be required by relevant authorities. All areas and measurements stated herein as approximate and subject to final survey.



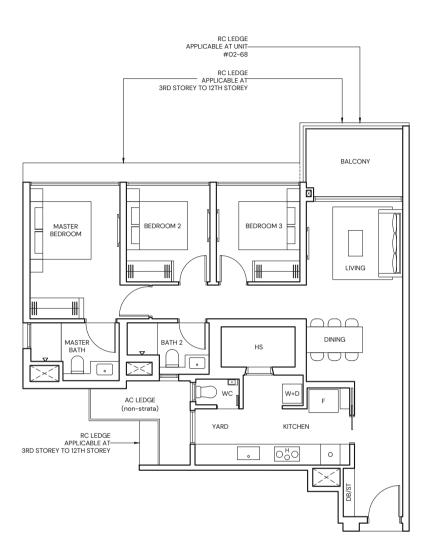
#### **TYPE CP1** 99 sqm / 1066 sqft

### TYPE CP1(p) 99 sqm / 1066 sqft

BLK 13 #03-64 to #12-64 BLK 13 #02-68 to #12-68



BLK 13 #02-64

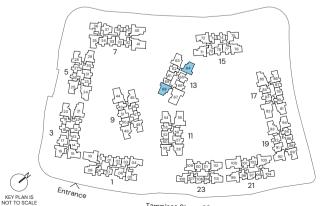




NOT TO SCALE



Area includes Private Enclosed Space (PES) or Balcony, where applicable. All AC ledges and RC ledges (non-load bearing) are excluded from strata area. The plans are subjected to change as may be required by relevant authorities. All areas and measurements stated herein as approximate and subject to final survey.



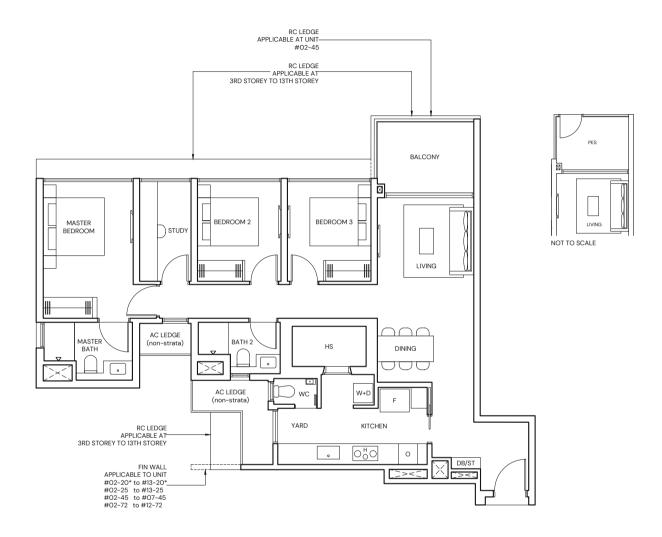
# **3-BEDROOM PREMIUM + STUDY**

#### TYPF CPS2 108 sqm / 1163 sqft

BLK 1 #03-04\* to #12-04\* BLK 3 #02-20\* to #13-20\* BLK 5 #02-25 to #13-25 BLK 9 #02-45 to #07-45 BLK 15 #02-72 to #12-72

#### TYPE CPS2(p) 108 sqm / 1163 sqft

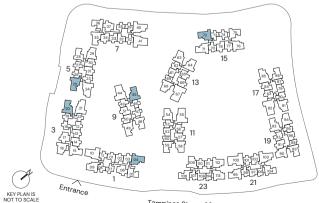
BLK1#02-04\*



\* Mirrored Unit

0 1 2 3 4 5M

Area includes Private Enclosed Space (PES) or Balcony, where applicable. All AC ledges and RC ledges (non-load bearing) are excluded from strata area. The plans are subjected to change as may be required by relevant authorities. All areas and measurements stated herein as approximate and subject to final survey.



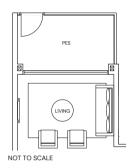
## **4-BEDROOM**

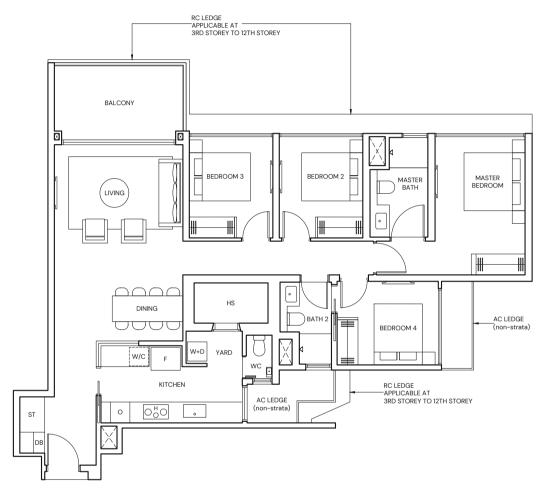
#### **TYPE D1** 124 sqm / 1335 sqft

#### TYPE D1(p) 124 sqm / 1335 sqft

BLK 21 #03-103 to #12-103

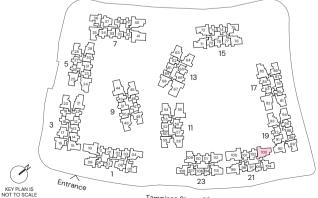
BLK 21 #02-103







Area includes Private Enclosed Space (PES) or Balcony, where applicable. All AC ledges and RC ledges (non-load bearing) are excluded from strata area. The plans are subjected to change as may be required by relevant authorities. All areas and measurements stated herein as approximate and subject to final survey.

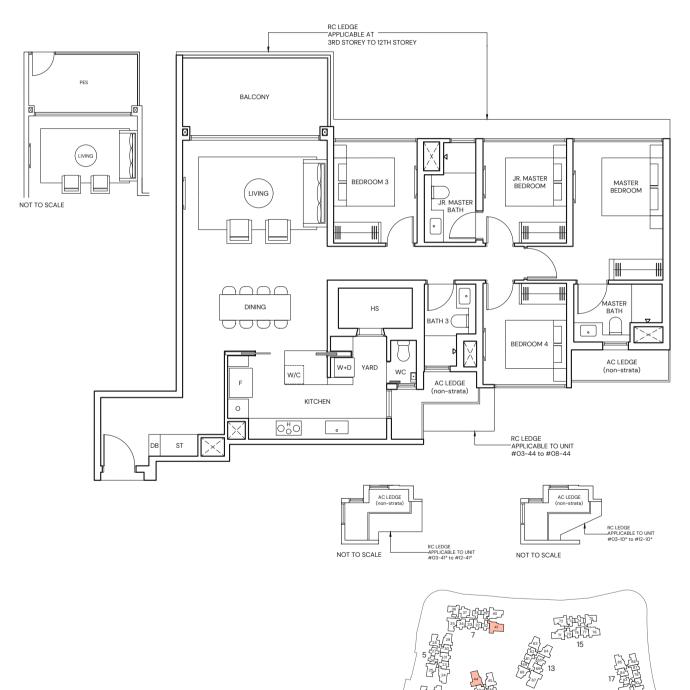


### TYPE DP2 139 sqm / 1496 sqft

BLK 1 #03-10\* to #12-10\* BLK 7 #03-41\* to #12-41\* BLK 9 #03-44 to #08-44

#### TYPE DP2(p) 139 sqm / 1496 sqft

BLK 1 #02-10\* BLK 7 #02-41\* BLK 9 #02-44



7

KEY PLAN IS NOT TO SCALE Entrance

#### \* Mirrored Unit

0	1	2	3	4	5M

Area includes Private Enclosed Space (PES) or Balcony, where applicable. All AC ledges and RC ledges (non-load bearing) are excluded from strata area. The plans are subjected to change as may be required by relevant authorities. All areas and measurements stated herein as approximate and subject to final survey.

108

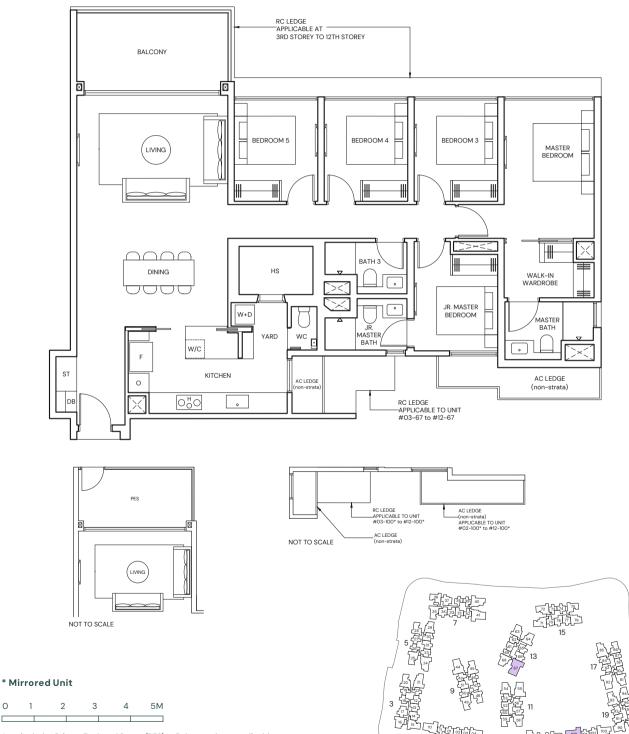
Tampines Street 62

23

#### TYPE F1 156 sqm / 1679 sqft

#### TYPE E1(p) 156 sqm / 1679 sqft

BLK 13 #03-67 to #12-67 BLK 21 #03-100\* to #12-100\* BLK 13 #02-67 BLK 21 #02-100\*



1

KEY PLAN IS NOT TO SCALE

Entrance

Area includes Private Enclosed Space (PES) or Balcony, where applicable. All AC ledges and RC ledges (non-load bearing) are excluded from strata area. The plans are subjected to change as may be required by relevant authorities. All areas and measurements stated herein as approximate and subject to final survey.

0 1

F108

Tampines Street 62

23